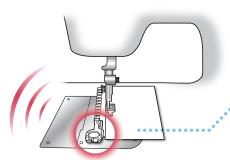
Notes on sewing



Notes on sewing

 $lack \Lambda$ If the sewing needle breaks, the parts of the broken needle may remain stuck to the open parts. Please be careful.



This product contains magnets.

••••••••

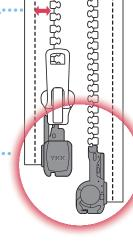
Due to magnetic force, the opening part may stick to the metal part of the sewing machine, making it difficult to sew.

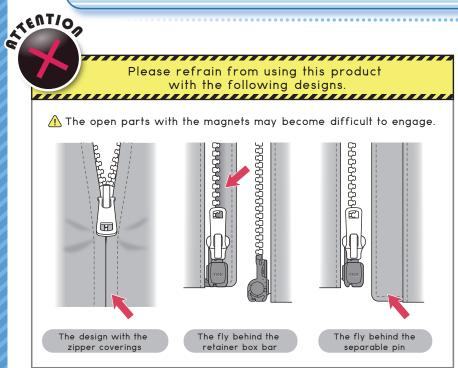
point2

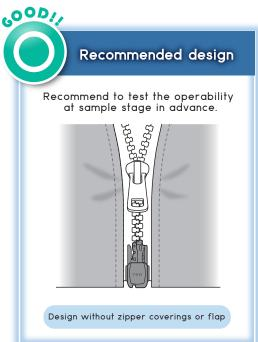
The width of the opening parts is wider than that of the normal zipper. Therefore, if you sew right next to the element, you may have feed dog defect on the element. When sewing, make sure there is enough space on both sides of the element.

point3

The width and thickness of the open parts are larger than those of standard zipper. Please pay attention to the bend and the wound of the seam line when sewing. Make a proper sewing machine presser.







It is prohibited to reprint, duplicate or modify the contents of this paper without the prior consent of our company. The contents of the products listed in this paper are subject to change without notice. The copyrights of individual texts, photographs, illustrations and all other copyrighted works published on this paper, as well as the rights of individual trademarks, marks and trade names, belong to us or the current author. They do not transfer any rights to you. The product photos shown are not to scale. Also, the color tones in the photos may differ from the actual product colors. The information contained in this paper does not include specifications, characteristics, and precautions for all products. In addition, we do not guarantee the compatibility of the product with the final product. Before adopting or using a product, be sure to verify the intended use, compatibility with required quality and safety before selecting and using. If you have any questions or problems regarding usage, please contact our sales staff. The information in this paper is as of September 2020.